# COVID-19 Impact on the U.S. and California Economies June 25, 2020









# Thank You for Joining!





Promoting Good Government at the Local Level



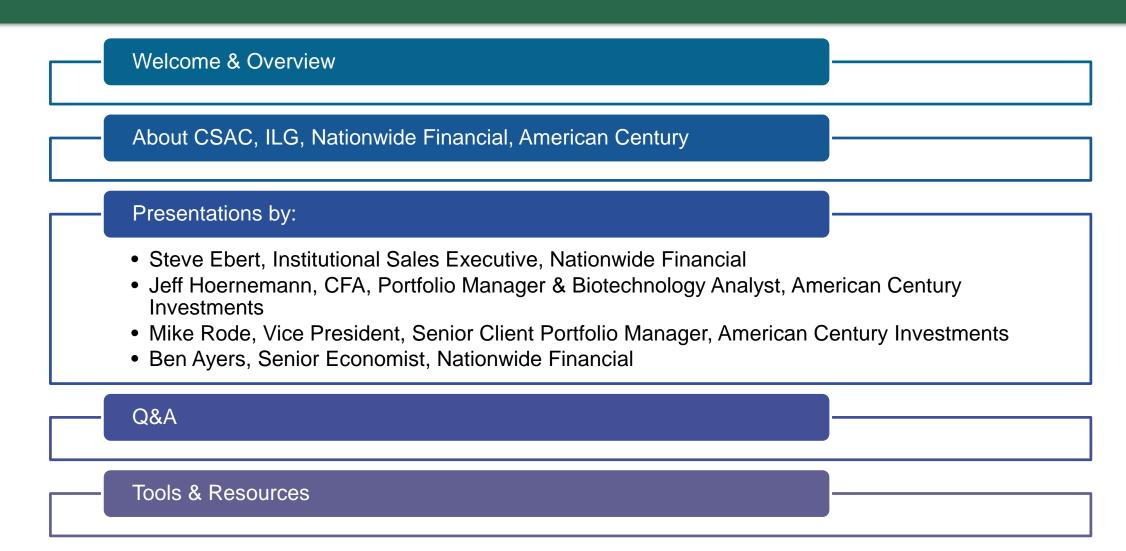


## **Webinar Overview**

The COVID-19 recession has had a tremendous impact on the economy, led by record-breaking job losses and upended business operations. The near-term outlook is grim but there is optimism that a recovery is on the way. Still, uncertainty looms over the outlook depending upon virus infections and potential medical solutions. There remain several potential paths forward for the economy, both to the upside and to the downside.



# Today's Agenda





# How to Ask a Question During the Webinar

- All webinar participants will be on MUTE during the entire call.
- Please TYPE any questions into the question box at any time during the webinar.
- The moderator will read your questions during the question period at the end of the webinar.





# Non-Profit, Non-Partisan & Here to Help

ILG is the non-profit training and education affiliate of...



California Special Districts Association

Districts Stronger Together



We provide practical and easy-to-use resources so local agencies can effectively implement policies on the ground.



# **ILG's Programs & Services**



Our mission is to help local government leaders navigate complexity, increase capacity & build trust in their communities



# ILG's FREE Resources

## COVID-19

- www.ca-ilg.org/COVID-19
  - Local Government Resources
  - State and National Resources
  - Executive Orders
  - Tools and Training Opportunities
  - Local Government Response

### Leadership Resources


- <u>www.ca-ilg.org/leadership</u>
  - Information and resources on effective boards & councils, decision-making, responsibilities and powers and more

### **Public Engagement Resources**

- <u>www.ca-ilg.org/engagement</u>
  - Basics of Public Engagement
  - ILG's TIERS Public Engagement Framework
  - Partnering with Community Based Organizations
  - Language Access



# COVID-19 Resources for Local Government Officials



www.cacities.org/Regions/California-Cities



www.csda.net/covid-19-resources

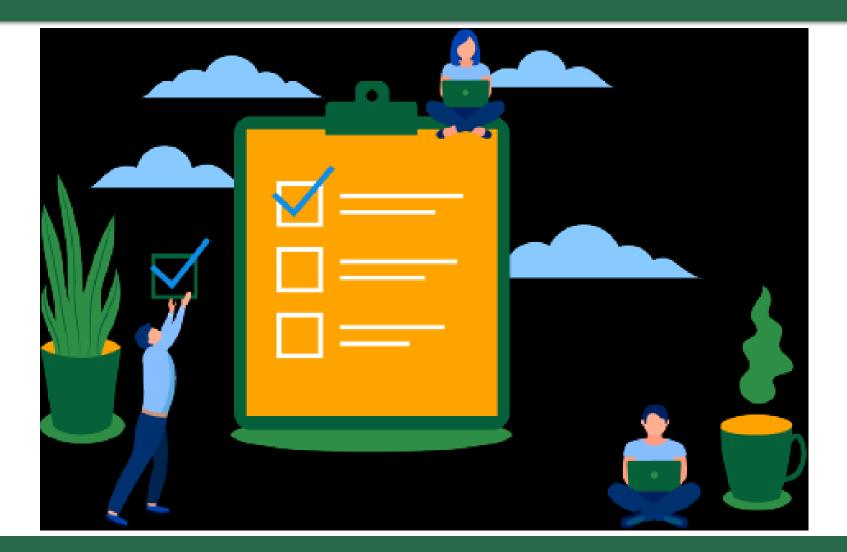


www.counties.org/carousel/resources-regarding-coronavirus-covid-19



www.ca-ilg.org

# Tell Us More About You – Audience Poll





www.ca-ilg.org

## **Today's Presenters**

Steve Ebert, Institutional Sales Executive, Nationwide Financial

Jeff Hoernemann, CFA, Portfolio Manager & Biotechnology Analyst, American Century Investments

Mike Rode, Vice President, Senior Client Portfolio Manager, American Century Investments

Ben Ayers, Senior Economist, Nationwide Financial





## Nationwide

#### COVID-19 Virus Update and Outlook

June 25, 2020

Jeff Hoernemann, CFA

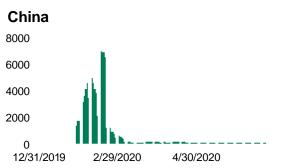
Portfolio Manager

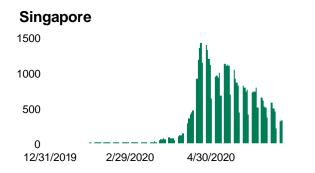
#### Mike Rode

Vice President Senior Client Portfolio Manager

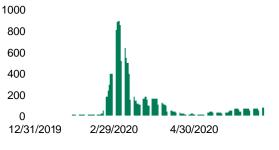
#### **Top Countries Daily COVID Cases**

Asia

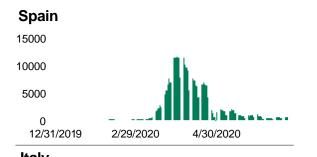


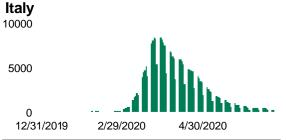


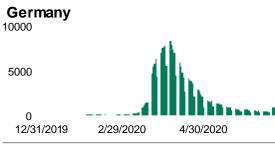
#### South Korea



Data from 12/31/2019 to 6/23/2020 Source: FactSet Europe





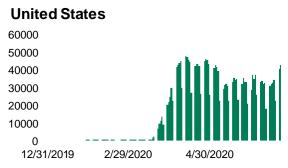


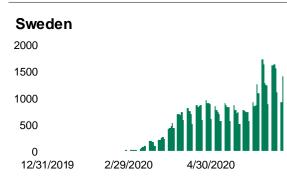


2/29/2020

4/30/2020

0 12/31/2019 ???



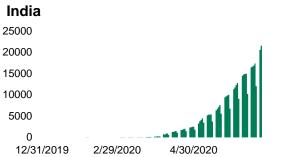


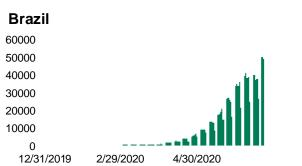


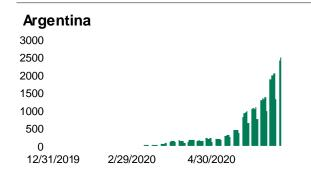
rce: FactSet

FOR FINANCIAL PROFESSIONAL USE ONLY/NOT FOR DISTRIBUTION TO THE PUBLIC

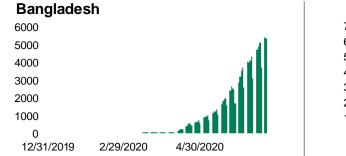
#### **Emerging Markets: Cases on Rise**

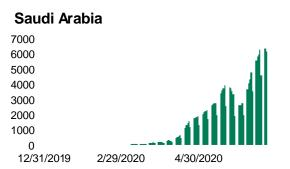


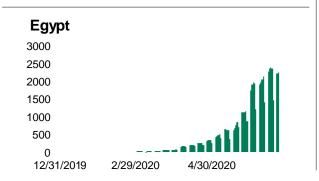


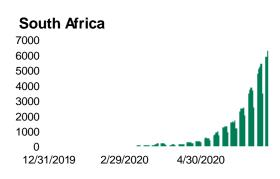


Data from 12/31/2019 to 6/23/2020 Source: FactSet

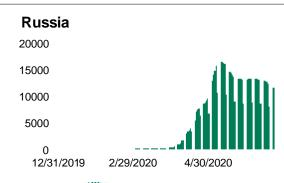






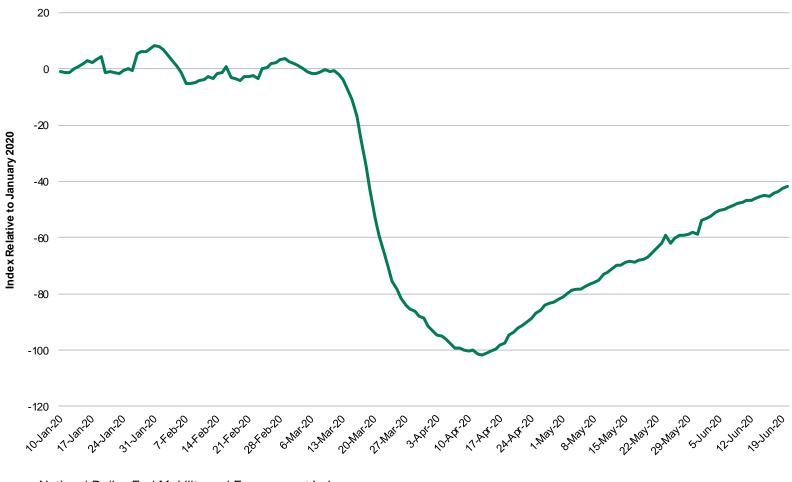


Mexico 300 250 200 150 100 50 0 12/31/2019 2/29/2020 4/30/2020





#### **National Mobility Is Not Back to Normal**



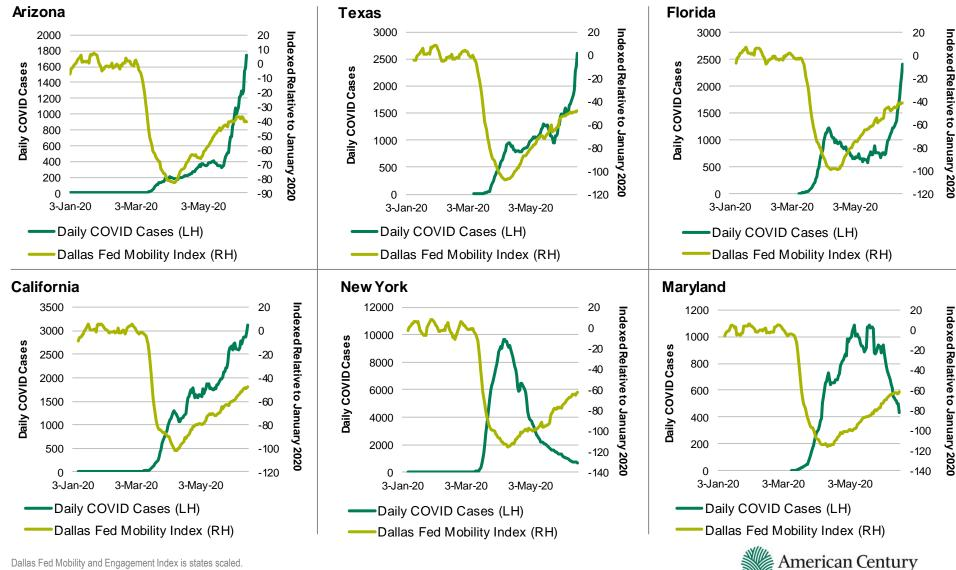
National Dallas Fed Mobility and Engagement Index

-----National Dallas Fed Mobility and Engagement Index

Data from 1/3/2020 to 6/20/2020 Source: Dallas Federal Reserve



#### **Does Increasing Mobility Increase Risk?**

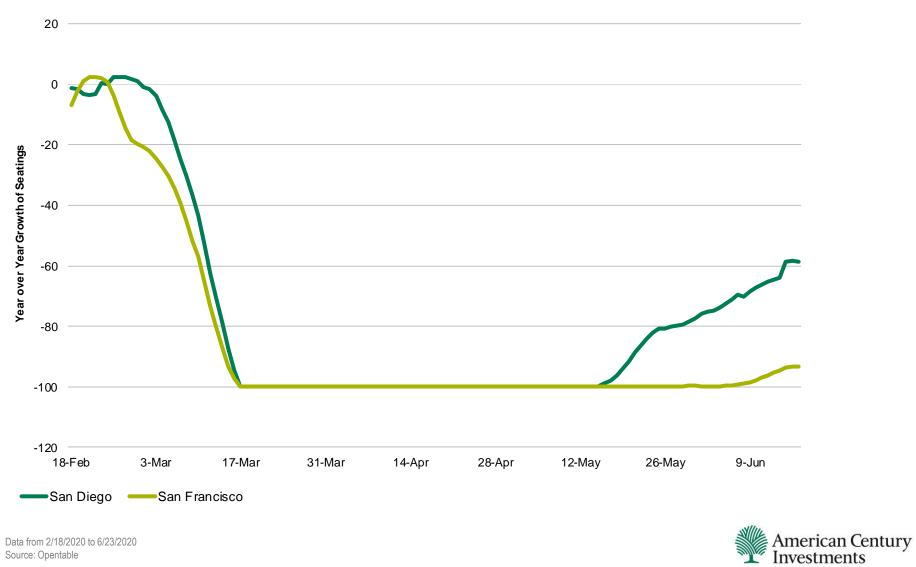


Dallas Fed Mobility and Engagement Index is states scaled. Data from 1/3/2020 to 6/18/2020 Source: FactSet

Investments

#### **Mixed Results California**

**California Opentable Seatings** 



#### **American Century Investments**

- Performance Focused for 60 Years
- Pure-Play Business Model
- Privately Controlled and Independent
- Prosper With Purpose<sup>®</sup>

#### Managing Money, Making an Impact

American Century Investments<sup>®</sup> is a leading asset manager focused on delivering investment results and building long-term client relationships while supporting research that can improve human health and save lives. It's how we and our clients together Prosper With Purpose.<sup>®</sup>

Every day, people focus on making the world a better place for themselves, their families and their organizations. It is possible to live a more meaningful and impactful life and give back something that's more valuable than money.

When you invest with us, you can also invest in the future of others and have the potential to impact the lives of millions. That's possible because of the distinct relationship with the Stowers Institute for Medical Research, which owns more than 40% of American Century Investments. Our dividend payments provide ongoing financial support for the Institute's work of uncovering the causes, treatments and prevention of life-threatening diseases, like cancer.

Material presented has been derived from industry sources considered to be reliable, but their accuracy and completeness cannot be guaranteed. Opinions expressed are those of the portfolio investment team and are no guarantee of the future performance of any American Century Investments<sup>®</sup> portfolio. Nothing in this document should be construed as offering investment advice. Please note that this is for informational purposes only.

©2020 American Century Proprietary Holdings, Inc. All rights reserved.

The contents of this American Century Investments presentation are protected by applicable copyright and trademark laws. No permission is granted to copy, redistribute, modify, post or frame any text, graphics, images, trademarks, designs or logos.



## COVID-19 impact on the U.S. and California Economies

Ben Ayers, Senior Economist – Nationwide Economics

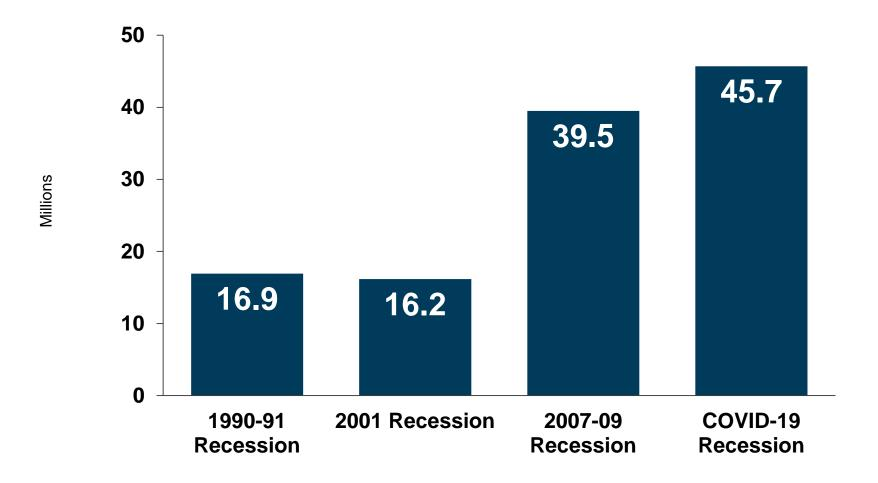


### Job losses have come much faster than usual



Cumulative initial jobless claims

Weeks ending March 21 – June 13



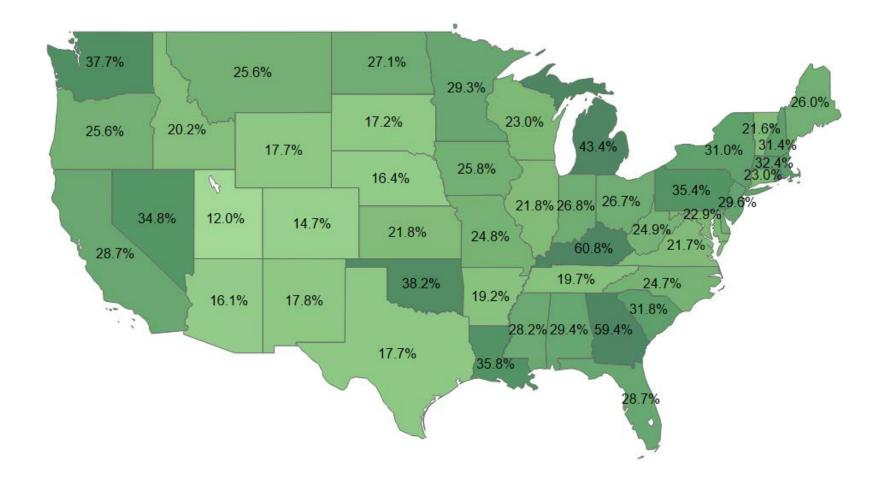
Nationwide Economics

# COVID-19 impact everywhere, but some states have been hit harder than others



#### Cumulative initial jobless claims as share of labor force

Weeks ending March 21 – June 13

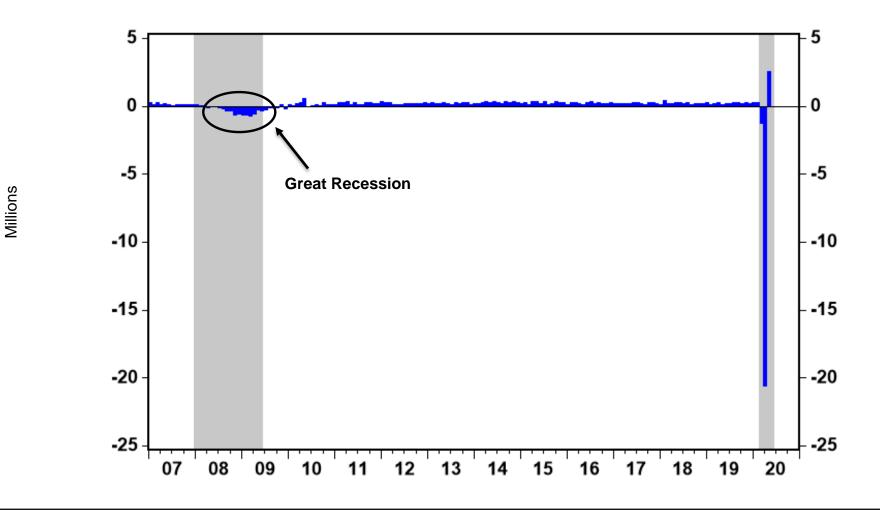


Nationwide Economics





May 2020



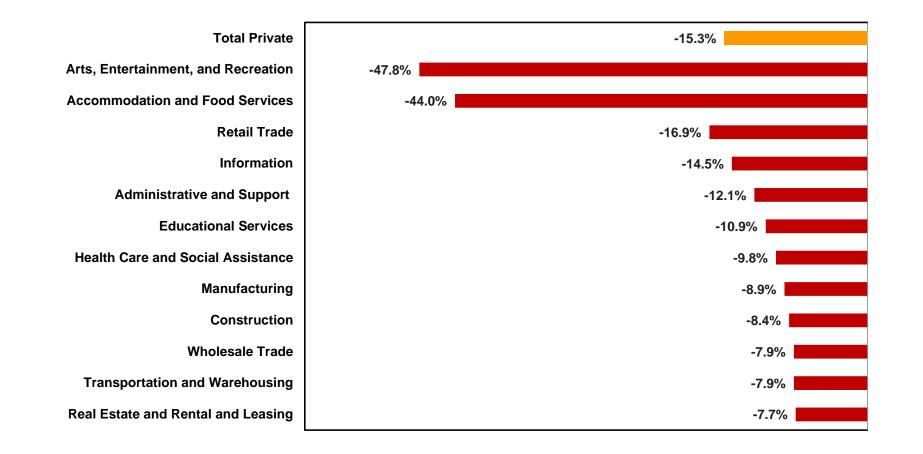


# Service industries have the highest job losses – at the national level and in California



#### Decline in payroll employment by sector - California

February 2020 to May 2020



Nationwide Economics





Nationwide Economics

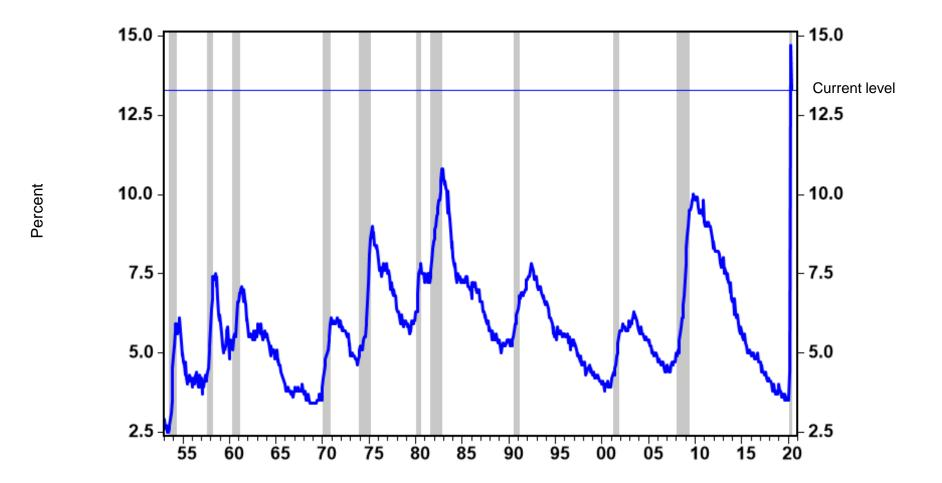
– California MSAs

February 2020 to April 2020

## While unemployment spiked to Great Depression levels

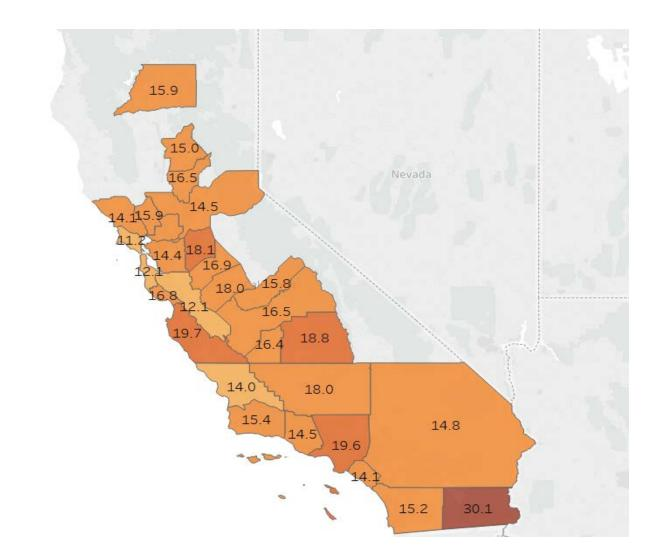


Unemployment rate May 2020



Nationwide Economics





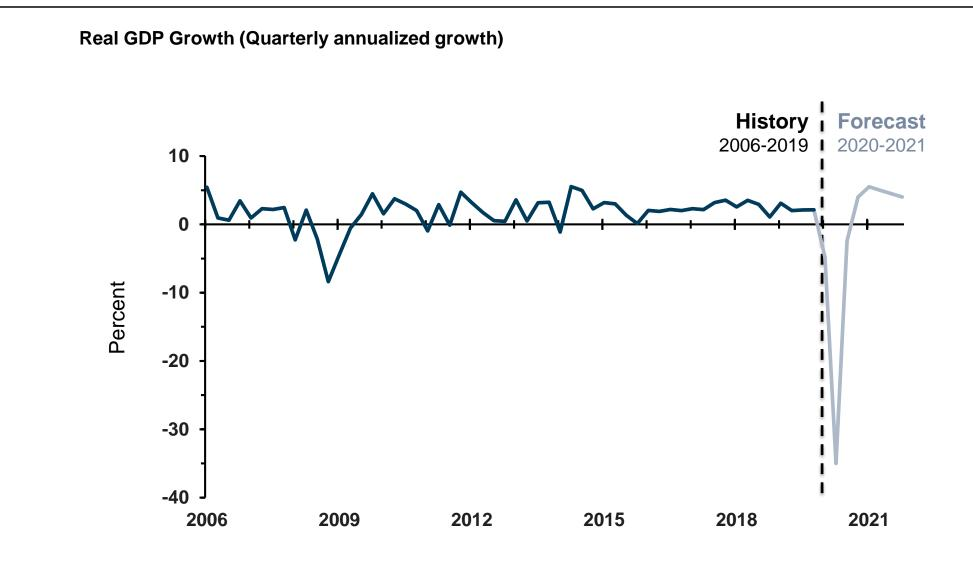
Nationwide Economics

**Unemployment rate** – **California MSAs** April 2020





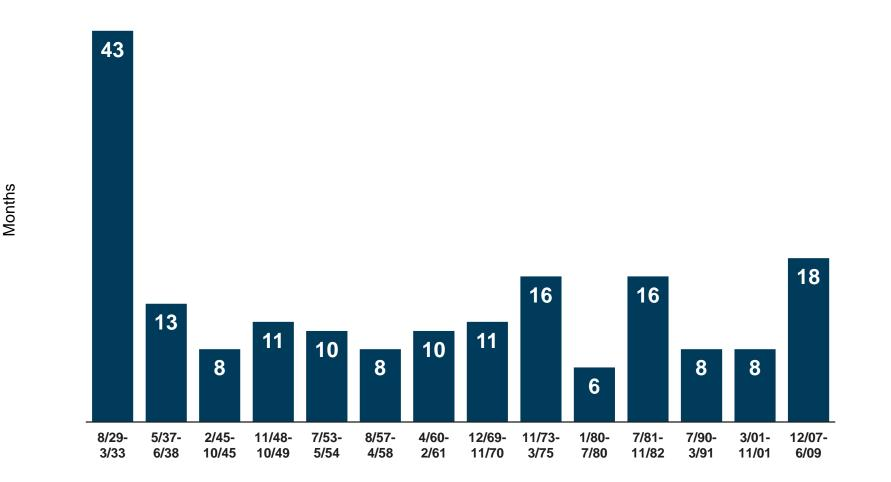
Nationwide Economics



Nationwide



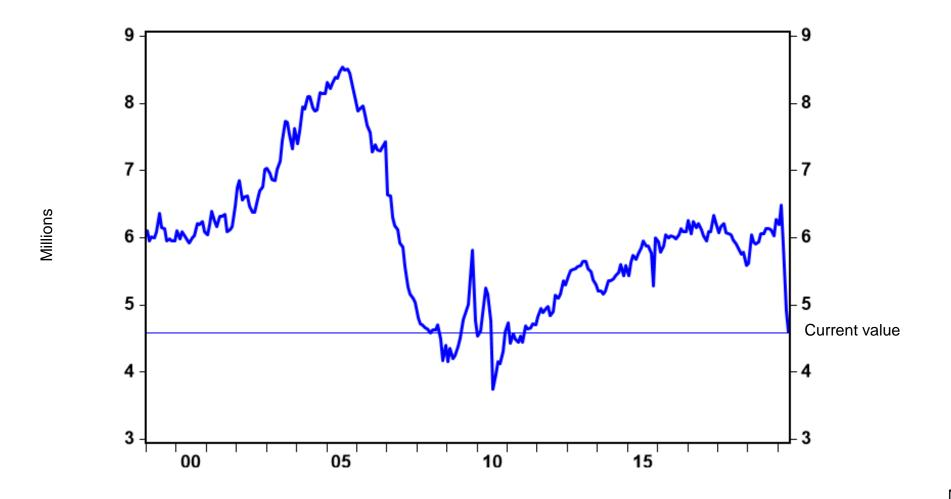
Length of economic recessions



Nationwide Economics



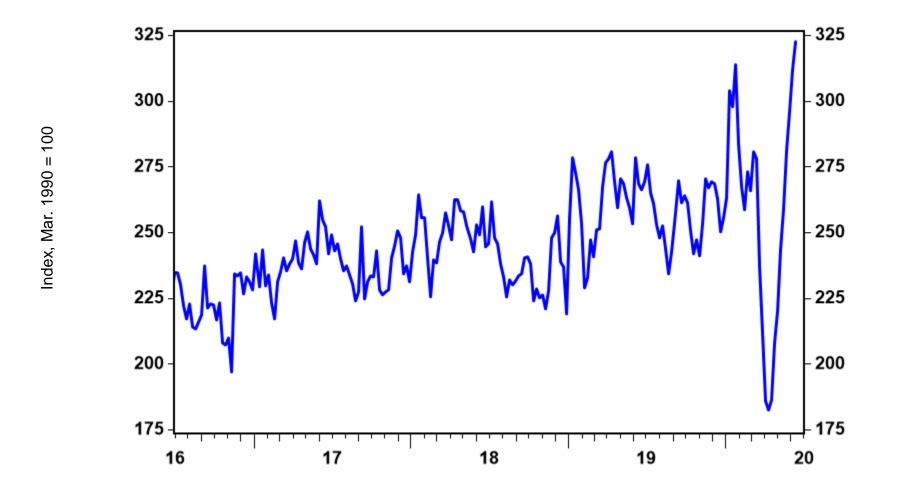
Total home sales (new plus existing) May 2020



## Homebuyer demand has swung back sharply







### California housing markets have a mixed outlook









The information in this report is provided by Nationwide Economics and is general in nature and not intended as investment or economic advice, or a recommendation to buy or sell any security or adopt any investment strategy. Additionally, it does not take into account any specific investment objectives, tax and financial condition or particular needs of any specific person.

The economic and market forecasts reflect our opinion as of the date of this report and are subject to change without notice. These forecasts show a broad range of possible outcomes. Because they are subject to high levels of uncertainty, they will not reflect actual performance. We obtained certain information from sources deemed reliable, but we do not guarantee its accuracy, completeness or fairness.

S&P 500<sup>®</sup> Index: An unmanaged, market capitalization-weighted index of 500 stocks of leading large-cap U.S. companies in leading industries; gives a broad look at the U.S. equities market and those companies' stock price performance.

Nationwide Investment Services Corporation (NISC), member FINRA. The Nationwide Retirement Institute is a division of NISC.

Nationwide Funds distributed by Nationwide Fund Distributors LLC (NFD), member FINRA, Columbus, Ohio. NFD is not affiliated with any subadvisor contracted by Nationwide Fund Advisors (NFA), with the exception of Nationwide Asset Management, LLC (NWAM).

Nationwide, the Nationwide N and Eagle, and Nationwide is on your side are service marks of Nationwide Mutual Insurance Company. © 2020

Nationwide Economics

## **Questions & Answers**





# **Stay Connected**

American Century: Mike\_Jackson@americancentury.com

Nationwide Financial: steve.ebert@nationwide.com American Century Investments®

CSAC Finance Corporation: Jim Manker, jim@csacfc.org







# Stay Connected & Informed with ILG



@InstituteForLocalGovt



## @instlocgov

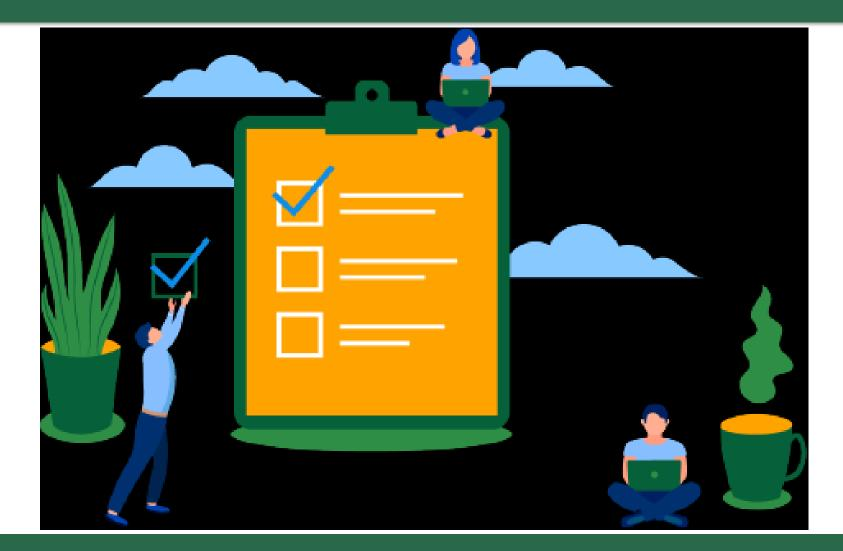


Sign up for our e-Newsletter

www.ca-ilg.org/stayinformed



# Tell Us What You Need Next – Audience Poll





www.ca-ilg.org

# **Thanks for Joining!**



The recorded presentation and materials will be shared following the webinar.

